### What is a Domestic Violence Restraining Order?

It is a court order that helps protect people who have been abused or threatened with abuse.

#### What are the legal requirements?

A Domestic Violence Restraining Order is available if:

- A person has been abused or threatened with abuse and
- The person who was abused has a certain relationship with the person who did the abuse (married, divorced, separated, registered domestic partnership, have a child together, dating or used to date, live together or used to live together as more than just roommates), or are closely related (mother or mother-in-law, father or father-in-law, child or stepchild, grandparent or grandparent-in-law, grandchild or grandchild-in-law, sister or sister-in-law, brother or brother-in-law, stepparent, daughter-in-law or son-in-law). (See Family Code § 6211).

### What is abuse?

Abuse means to intentionally or recklessly cause or attempt to cause bodily injury to the protected person; or sexually assault the protected person; or to place the protected person or another person in reasonable fear of imminent serious bodily injury; or to molest, attack, hit, stalk, threaten, batter, harass, telephone, or contact the protected person; or to disturb the protected person's peace; or to destroy the protected person's personal property. Abuse can be spoken, written, or physical.

#### What if the legal requirements are not met?

There are other kinds of orders that might apply:

- Civil harassment order (can be used for neighbors, roommates, cousins, uncles, and aunts)
- Dependent adult or elder abuse restraining order
- Workplace violence order

#### What can a restraining order do?

The court can order the restrained person to:

- Not contact or harm the protected person, including children listed as protected people
- Stay away from all protected people
- Not have any guns or ammunition
- Move out of the house
- Follow child custody and visitation orders
- Pay child support
- Pay spousal support
- Obey property orders

#### How do I tell my side of the story?

File Form DV-120, *Response to Request for Domestic Violence Restraining Order*, before the hearing date. Also, have someone mail it to the person who asked for the order or to the person's lawyer. This is "Service." The person who mails it must fill out and sign a *Proof of Service by Mail* (Form DV-250). File the *Proof of Service* with the court clerk. Keep a copy. Then, bring a copy of your response on Form DV-120, and the filed *Proof of Service* (Form DV-250), to the hearing.

#### What if I also have criminal charges against me?

See a lawyer. Anything you say or write, including in this case, can be used against you in your criminal case.

# **DV-120-INFO** How Can I Respond to a Request for Domestic Violence Restraining Order?

#### How long does the order last?

If the court makes a temporary restraining order, it will last until the hearing date. At that time, the judge will decide to continue or cancel the order. The restraining order can last for up to 5 years. Custody, visitation, child support, and spousal support orders can last longer than 5 years and they do not end when the restraining order ends.

### Is there a cost to file my Response (Form DV-120)?

No.

## What if I have a gun or ammunition?


If a restraining order is issued, you cannot own, possess, or have a gun, other firearm, or ammunition while it is in effect. If you have a gun or other firearm in your immediate possession or control, you must sell it to a licensed gun dealer or turn it in to a law enforcement agency. Read Form DV-800-INFO, *How Do I Turn In or Sell My Firearms?* 

### What if I don't obey the court order?

The police can arrest you. You can go to jail and/or pay a fine.

## Should I go to the court hearing?

If you do not go to court, the judge can make the orders = without hearing from you. If you object to the orders being made, go to court on the hearing date listed on page 1 of Form DV-109, *Notice of Court Hearing*.



## What if the person seeking protection contacts me?

No matter what, you have to follow the court order. The order only says what <u>you</u> can do or cannot do.

## Will I see the person seeking protection at the court hearing?

If the protected person comes to the hearing, you will see him or her. Do not talk to the protected person unless the judge or that person's lawyer says you can.

#### Do I need a lawyer?

Having a lawyer is always a good idea especially if you have children, but it is not required. You are not entitled to a free court-appointed lawyer. Ask the clerk how to find free or low-cost legal services and self-help centers in your county. You can also go to the Family Law Facilitator for help with child support.

## Can I bring a witness or other document to the court hearing?

Yes. You can bring witnesses or documents that support your case to the hearing. The judge may or may not let a witness speak at the hearing. So you should also bring copies of the witnesses' written statements of what they saw or heard, signed under penalty of perjury, and provide the other party and the judge with a copy. Your witness can use Form MC-030, *Declaration*, to write a statement.

#### If we agree, can the person seeking protection and I cancel the order?

No. Once the order is issued, only the judge can change or cancel it.

# **DV-120-INFO** How Can I Respond to a Request for Domestic Violence Restraining Order?

#### What if I do not speak English?

When you file your papers, ask the clerk if a court interpreter is available. If an interpreter is not available for your court date, bring someone to interpret for you. Do not ask a child, a witness, or anyone to be protected by the order to interpret for you.

#### What if I do not have a green card?

The order is valid even if you are not a U.S. citizen. If you are worried about deportation, talk to an immigration lawyer.

#### Can I use the restraining order to get divorced or terminate a registered domestic partnership?

No. These forms will not end your marriage or registered domestic partnership. You must file other forms to end your marriage or registered domestic partnership. The court staff can tell you where to get legal help.

#### What if I have children with the person to be protected?

The judge can make temporary orders for child custody and visitation. If the judge makes a temporary order for child custody, the parent with custody may not remove the child from California before notice to the other parent and a court hearing. Read the order for any other limits. There are some exceptions. Ask a lawyer.

#### What if I want to leave the county or state?

You must still comply with the restraining order. The restraining order is valid anywhere in the United States.

#### What if I am deaf or hard of hearing?



Assistive listening systems, computer-assisted real-time captioning, or sign language interpreter services are available if you ask at least five days before the proceeding. Contact the clerk's office or go to *www.courts.ca.gov/forms* for *Request for Accommodations by Persons With Disabilities and Order* (Form MC-410). (Civil Code, § 54.8.)

#### What if I am a victim of domestic violence?

Ask the court clerk about free or low-cost legal help. For a referral to a local domestic violence or legal assistance program, call the National Domestic Violence Hotline:

#### 1-800-799-7233

TDD: 1-800-787-3224

It's free and private. They can help you in more than 100 languages.

#### For help in your area, contact:

[Local information may be inserted]

	<b>DV-120</b> Response to Request for Domestic Violence Restraining Order	Clerk stamps date here when form is filed.
1	Name of Person Asking for Protection: (See Form DV-100, item 1):	
2	Your Name:	
	Your lawyer in this case ( <i>if you have one</i> ): Name: State Bar No.:	
	Firm Name:Address (If you have a lawyer for this case, give your lawyer's information. If you do not have a lawyer and want to keep your home address private, give a different mailing address instead. You do not have to give your telephone, fax, or e-mail.): Address:	Fill in court name and street address: Superior Court of California, County of
	City: State: Zip:	
	Telephone:      E-Mail Address:	Case Number:
	<b>The judge will consider your Response at the hearing.</b> Write your hearing date, time, and place from Form DV-109, <i>Notice of</i>	<i>Court Hearing</i> , item (3) here:
	Hearing Date: Time Time	
	Date       Dept.:	Order, until the hearing. At the hearing,
4	<ul> <li>Relationship to Person Asking for Protection         <ul> <li>a. I agree to the relationship listed in item (4) on Form DV-100.</li> <li>b. I do not agree to the relationship listed in item (4) on Form DV page 4 of this form.)</li> </ul> </li> </ul>	7-100. (Specify your reasons in item 23,
5	<ul> <li>Other Protected People</li> <li>a.  <ul> <li>I agree to the order requested.</li> <li>I do not agree to the order requested. (Specify your reasons in )</li> </ul> </li> </ul>	item 23, page 4 of this form.)
6	<ul> <li>Personal Conduct Order         <ul> <li>a. I agree to the order requested.</li> <li>b. I do not agree to the order requested. (Specify your reasons in a This is not a Court Order.</li> </ul> </li> </ul>	tem 23, page 4 of this form.)
Revised	Council of California, www.courts.ca.gov January 1, 2012, Mandatory Form ode, § 6200 et seq. Response to Request for Domestic V Restraining Order	iolence DV-120, Page 1 of 4


Restraining Order (Domestic Violence Prevention)

(7)		Stay-Away Orders
$\bigcirc$		a. I agree to the order requested.
		b. I do not agree to the order requested. (Specify your reasons in item 23, page 4 of this form.)
(8)		Move-Out Order
$\bigcirc$		a. I agree to the order requested.
		b. I do not agree to the order requested. (Specify your reasons in item 23, page 4 of this form.)
(9)		Turn In Guns or Other Firearms
		If you were served with Form DV-110, Temporary Restraining Order, you must turn in any guns or firearms in your immediate possession or control. You must file a receipt with the court from a law enforcement agency or a licensed gun dealer within 48 hours after you received Form DV-110.
		a. $\Box$ I do not own or have any guns or firearms.
		b. $\Box$ I ask for an exemption from the firearms prohibition under Family Code § 6389(h) because
		<ul> <li>(specify):</li></ul>
		<ul> <li>d. □ A copy of the receipt showing that I turned in or sold my firearms</li> </ul>
		$\square$ is attached $\square$ has already been filed with the court.
(10)		Record Unlawful Communications Order
		a. $\Box$ I agree to the order requested.
		<ul> <li>b. I do not agree to the order requested. (Specify your reasons in item 23, page 4 of this form.)</li> </ul>
(11)		Animals: Possession and Stay-Away Order
$\bigcirc$		a. $\Box$ I agree to the order requested.
		b. I do not agree to the order requested. (Specify your reasons in item 23, page 4 of this form.)
(12)		Child Custody and Visitation Order
$\odot$	_	a. $\Box$ I agree to the order requested.
		b. I do not agree to the order requested. (Specify your reasons in item 23, page 4 of this form.)
		c. I am not the parent of the child listed in Form DV-105, <i>Request for Child Custody and Visitation Orders</i> .
		d. $\Box$ I ask for the following custody order <i>(specify):</i>
		e. I do I do not agree to the orders requested to limit the child's travel as listed in Form DV-108, <i>Request for Order: No Travel with Children.</i>
		You and the other parent may tell the court that you want to be legal parents of the children (use Form
$\frown$	_	DV-180, Agreement and Judgment of Parentage).
(13)		Child Support Order (Check all that apply):
		a. $\Box$ I agree to the order requested.
		b. 🔲 I do not agree to the order requested. (Specify your reasons in item 23, page 4 of this form.)

c.  $\Box$  I agree to pay guideline child support.

Whether or not you agree to pay support, you must fill out, serve, and file Form FL-150, Income and Expense Declaration or FL-155, Financial Statement.

## This is not a Court Order.



#### □ Property Control Order

- a.  $\Box$  I agree to the order requested.
- b. I do not agree to the order requested. (Specify your reasons in item 23, page 4 of this form.)

#### Debt Payment Order

- a.  $\Box$  I agree to the order requested.
- b. I do not agree to the order requested. (Specify your reasons in item 23, page 4 of this form.)

#### Property Restraint Order

- a.  $\Box$  I agree to the order requested.
- b.  $\Box$  I do not agree to the order requested. (Specify your reasons in item 23, page 4 of this form.)

#### □ Spousal Support Order

a.  $\Box$  I agree to the order requested.

b. I do not agree to the order requested. (*Specify your reasons in item 23, page 4 of this form.*) Whether or not you agree, you must fill out, serve, and file Form FL-150, Income and Expense Declaration.

## 18) 🛛 Lawyer's Fees and Costs

- a.  $\Box$  I agree to the order requested.
- b.  $\Box$  I do not agree to the order requested. (Specify your reasons in item 23, page 4 of this form.)
- c.  $\Box$  I request the court to order payment of my lawyer's fees and costs.

Whether or not you agree, you must fill out, serve, and file Form FL-150, Income and Expense Declaration.

## **19 D** Payments for Costs and Services

- a.  $\Box$  I agree to the order requested.
- b. I do not agree to the order requested. (Specify your reasons in item 23, page 4 of this form.)

#### 20 🛛 Batterer Intervention Program

- a.  $\Box$  I agree to the order requested.
- b. I do not agree to the order requested. (Specify your reasons in item 23, page 4 of this form.)

#### (21) $\Box$ Other Orders (see item 21 on Form DV-100)

- a.  $\Box$  I agree to the order requested.
- b. I do not agree to the order requested. (Specify your reasons in item 23, page 4 of this form.)

(22) 🗆 (

#### □ Out-of-Pocket Expenses

I ask the court to order payment of my out-of-pocket expenses because the temporary restraining order was issued without enough supporting facts. The expenses are:

Item: Amount: \$ Item: Amour	
------------------------------	--

You must fill out, serve, and file Form FL-150, Income and Expense Declaration.

This is not a Court Order.

Check here if there is not enough space be	low for your answer. Put your complete answer on an attached si
of paper and write, "DV-120, Reasons I Do No	t Agree" as a title.
4) Number of pages attached to this form, if any:	
leclare under penalty of perjury under the laws of the	he State of California that the information above is true and corre
ate:	
pe or print your name	Sign your name
pe or print your name	sign your name
ate:	
,, ,	
uwyer's name, if you have one	Lawyer's signature
This is	not a Court Order.

SHORT TITLE:	CASE NUMBER:
—	

#### ATTACHMENT (Number):

(This Attachment may be used with any Judicial Council form.)

(If the item that this Attachment concerns is made under penalty of perjury, all statements in this Attachment are made under penalty of perjury.)

Page \_\_\_\_ of \_\_\_\_

(Add pages as required)

	DV-250 Proof of Service by Mail	Clerk	stamps date here when form is filed.
	Name of Person Asking for Protection:	-	
	Name of Person to Be Restrained:	_	
)	Notice to Server	_	
	The server must:		
	• Be 18 years of age or over.	Fill in	court name and street address:
	<ul> <li>Not be listed in items 1 or 2 or 3 of form DV-100, <i>Request for Domestic Violence Restraining Order</i>.</li> <li>Mail a copy of all documents checked in 4 to the person in 5.</li> </ul>	Supe	erior Court of California, County o
$\overline{)}$	I (the server) am 18 years of age or over and live in or am employed in	n 📃	
	the county where the mailing took place. I mailed a copy of all	Fill in	case number:
	documents checked below to the person in $(5)$ :	Cas	e Number:
	a. DV-112, Waiver of Hearing on Denied Request for Temporary	v	
	<ul> <li>b. DV-120, Response to Request for Domestic Violence Restraining</li> <li>c. FL-150, Income and Expense Declaration</li> <li>d. FL-155, Simplified Financial Statement</li> <li>e. DV-130, Restraining Order After Hearing (Order of Protection</li> <li>f. Other (specify):</li></ul>		
	Note: You cannot serve DV-100, DV-105, DV-109, or DV-110 by ma	ail.	
)	I placed copies of the documents checked above in a sealed envelope a a. Name of person served:		them as described below:
	b. To this address:		
			7
	City: Sta		
	c. Mailed on ( <i>date</i> ):		
	d. Mailed from: City:	State	:
)	Server's Information Name:		
	Address:		
	City: Stat	.te:	Zip:
	Telephone:		
	(If you are a registered process server):		
	County of registration: Regis	stration num	iber:
)	I declare under penalty of perjury under the laws of the State of Califo correct.		
	Date:		
	Type or print server's name	erver to sign	

#### What is a firearm?

A firearm is a

- Handgun Shotgun
- Rifle
   Assault Weapon

## ) If you own or have a firearm, you must:

- Turn it in to local law enforcement or
- Sell it to a licensed gun dealer



#### (3)

### How do I sell my firearm?

Find a licensed gun dealer in your area. Look under "Firearms Dealers" in your local Yellow Pages or on the Internet. Make sure the dealer is licensed.

#### (4)

### How do I take my firearm to law enforcement?

Call your local law enforcement agency to ask about their procedures. Take a copy of the restraining order with you. Go directly to the law enforcement agency. Do not go anywhere else with firearms in your vehicle!

## 5

## If I turn my firearm in to law enforcement, how long will they keep it?

Ask the law enforcement agency.

## 6) After I give my firearm to law enforcement, can I change my mind?

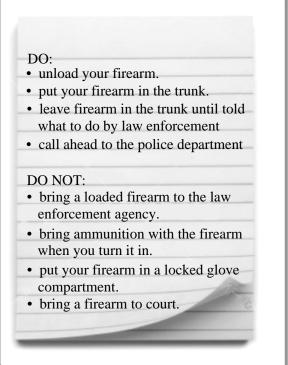
Yes. You are allowed to make one sale through a licensed gun dealer. To do this, a licensed gun dealer must present a Bill of Sale to your local law enforcement agency. The law enforcement agency will give the licensed gun dealer the firearm you are selling.

## 7) Do I have to pay the law enforcement agency to keep my firearm?

You may have to pay the agency for keeping your firearm. Contact your local law enforcement agency and ask if a fee is charged. The agency will tell you how much you need to pay.

## 8) Questions?

Call your local law enforcement agency: *[insert local information here]* 



V	/-800/JV-252 Proof of Firearms Tur or Sold	ned In	Clerk stamps below when form is filed.
	Protected person's name:		
	Your name (restrained person):		
	Your address (skip this if you have a lawyer): (If you want yo private, give a mailing address instead):	ur address to be	
			Court name and street address:
	City: State: Zip:		Superior Court of California, County of
	Your phone # (optional): ()		Superior Court of Camornia, County of
	Your lawyer (if you have one): (Name, address, phone #, and	State Bar #):	
	To the person selling or turning in firearms:		Case Numbers:
	When you sell or turn in your firearms, ask law enforc gun dealer to complete item <b>(4)</b> or <b>(5)</b> and item <b>(6)</b> . Aft signed, take it to the court clerk. Keep a copy. For help	er the form is	DV-810.
	gun dealer to complete item ④ or ⑤ and item ⑥. Aft signed, take it to the court clerk. Keep a copy. For help To: Law Enforcement Fill out parts ④ and ⑥ of this form. Keep a copy and give the original to the person who turned in the firearms. The firearms listed below were turned in on: Date: at: a.m. ] p.m. To: Name and title of law enforcement agent	5 Fill o copy sold t The f Date: To: <u>N</u> <i>License</i>	To: Licensed Gun Dealer         out parts (5) and (6) of this form. Keep a         out parts (5) and (6) of this form. Keep a         out parts (5) and (6) of this form. Keep a         out parts (5) and (6) of this form. Keep a         out parts (5) and (6) of this form. Keep a         out parts (5) and (6) of this form. Keep a         out parts (5) and (6) of this form. Keep a         firearms to you.         firearms listed below were sold on:         e:
	gun dealer to complete item ④ or ⑤ and item ⑥. Aft signed, take it to the court clerk. Keep a copy. For help <b>To: Law Enforcement</b> Fill out parts ④ and ⑥ of this form. Keep a copy and give the original to the person who turned in the firearms. The firearms listed below were turned in on: Date: at: a.m. □ p.m. To:	5 Fill o copy sold t The f Date: To:	To: Licensed Gun Dealer         out parts (5) and (6) of this form. Keep a         out parts (5) and (6) of this form. Keep a         out parts (5) and (6) of this form. Keep a         out parts (5) and (6) of this form. Keep a         out parts (5) and (6) of this form. Keep a         out parts (5) and (6) of this form. Keep a         out parts (5) and (6) of this form. Keep a         out parts (5) and (6) of this form. Keep a         firearms to you.         firearms listed below were sold on:         e:
	gun dealer to complete item ④ or ⑤ and item ⑥. Aft signed, take it to the court clerk. Keep a copy. For help To: Law Enforcement Fill out parts ④ and ⑥ of this form. Keep a copy and give the original to the person who turned in the firearms. The firearms listed below were turned in on: Date: at: a.m. □ p.m. To: Name and title of law enforcement agent Name of law enforcement agency I declare under penalty of perjury under the laws of the State of California that the information	er the form is b, read Form D 5 Fill o copy sold t The f Date: To: $\frac{1}{N}$ <i>License</i> <i>I</i> decl of the	To: Licensed Gun Dealer         out parts (5) and (6) of this form. Keep a         out parts (5) and (6) of this form. Keep a         out parts (5) and (6) of this form. Keep a         out parts (5) and (6) of this form. Keep a         out parts (5) and (6) of this form. Keep a         out parts (5) and (6) of this form. Keep a         out parts (5) and (6) of this form. Keep a         out parts (5) and (6) of this form. Keep a         firearms listed below were sold on:         e:
	gun dealer to complete item ④ or ⑤ and item ⑥. Aft signed, take it to the court clerk. Keep a copy. For help To: Law Enforcement Fill out parts ④ and ⑥ of this form. Keep a copy and give the original to the person who turned in the firearms. The firearms listed below were turned in on: Date: at: a.m. ] p.m. To: Name and title of law enforcement agent Name of law enforcement agency I declare under penalty of perjury under the laws	er the form is b, read Form D 5 Fill o copy sold t The f Date: To: $\frac{1}{N}$ <i>License</i> <i>I</i> decl of the	To: Licensed Gun Dealer         out parts (5) and (6) of this form. Keep a         and give the original to the person who         the firearms to you.         firearms listed below were sold on:         ::
	gun dealer to complete item ④ or ⑤ and item ⑥. Aft signed, take it to the court clerk. Keep a copy. For help <b>To: Law Enforcement</b> Fill out parts ④ and ⑥ of this form. Keep a copy and give the original to the person who turned in the firearms. The firearms listed below were turned in on: Date: at: a.m. □ p.m. To: Name and title of law enforcement agent Name of law enforcement agency I declare under penalty of perjury under the laws of the State of California that the information above is true and correct.	er the form is b, read Form D 5 Fill o copy sold t The f Date: To: $\frac{1}{N}$ <i>License</i> <i>I</i> decl of the	To: Licensed Gun Dealer         out parts (5) and (6) of this form. Keep a         and give the original to the person who         the firearms to you.         firearms listed below were sold on:         ::
	gun dealer to complete item ④ or ⑤ and item ⑥. Aft signed, take it to the court clerk. Keep a copy. For help To: Law Enforcement Fill out parts ④ and ⑥ of this form. Keep a copy and give the original to the person who turned in the firearms. The firearms listed below were turned in on: Date: at: a.m. □ p.m. To: Name and title of law enforcement agent Name of law enforcement agency I declare under penalty of perjury under the laws of the State of California that the information	er the form is b, read Form D 5 Fill o copy sold t The f Date: To: $\frac{1}{N}$ <i>License</i> <i>Address</i> I dect of the above	To: Licensed Gun Dealer         out parts (5) and (6) of this form. Keep a         out parts (5) and (6) of this form. Keep a         out parts (5) and (6) of this form. Keep a         out parts (5) and (6) of this form. Keep a         out parts (5) and (6) of this form. Keep a         out parts (5) and (6) of this form. Keep a         out parts (5) and (6) of this form. Keep a         out parts (5) and (6) of this form. Keep a         firearms listed below were sold on:         e:

Check here if more firearms. Attach a sheet of paper and write "DV-800, Item 6 — Firearms Turned In or Sold" at the top. Include make, model and serial # for all other firearms.